Lypiatt Hill Circuit



Length: 5.0 miles **Terrain**: mixed

Scenic: 5/5 Kid-friendly: 1/5 Buggies: No Ascent/Descent 740 ft / 740 ft

A scenic and exhilerating walk along the Lypiatt ridge overlooking Stroud with an optional extension along the Toadsmoor valley.

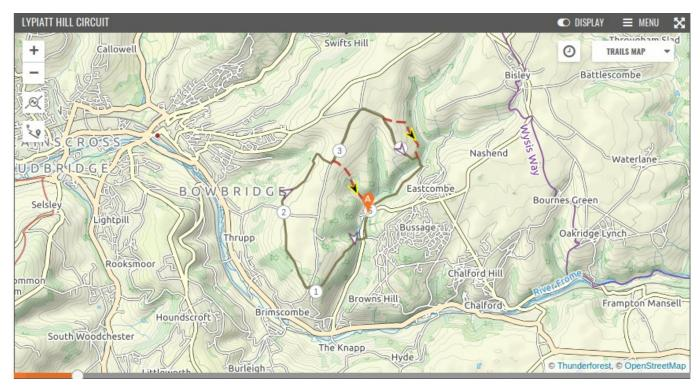
Start: Stephens garage at the lights on Toadsmoor

End: Circular walk

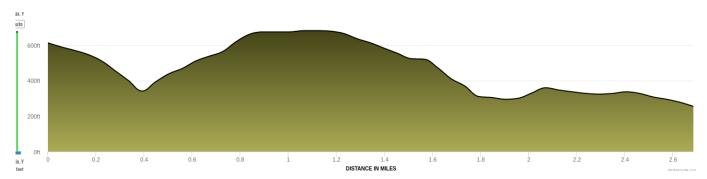
Hazards: stiles, some mud in winter, some steep, slippy sections in wet weather

Animals: sheep at times

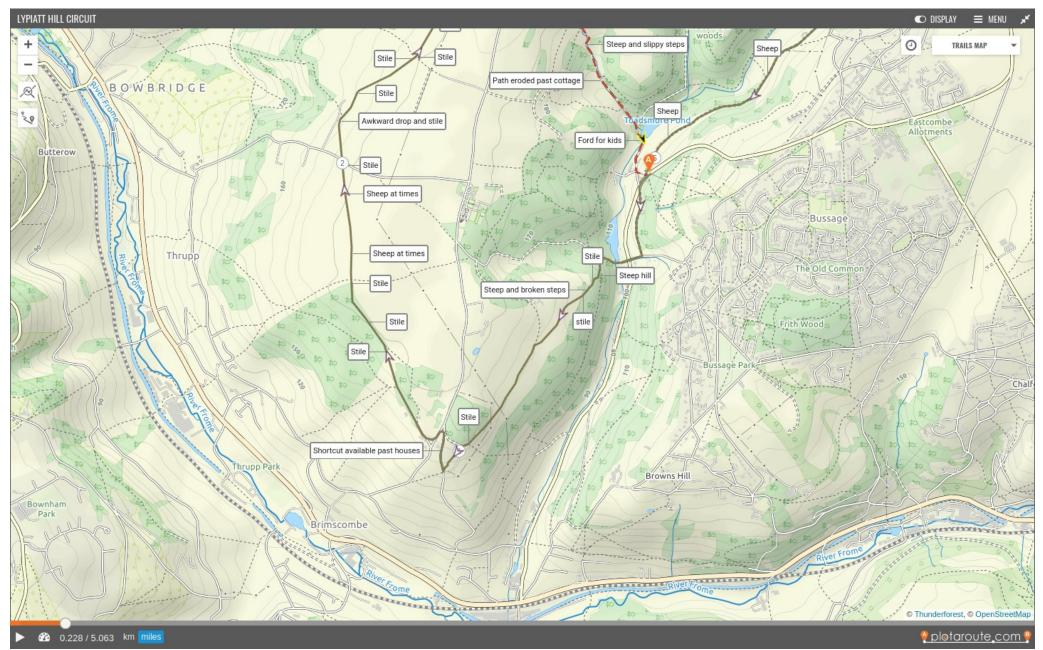
Location



Elevation



Detail



Page 2 of 3



Page 3 of 3